### SIHAYO GOLD LIMITED







Developing a world class mid-sized Indonesian gold company

### Disclaimer, Exploration & Geological Attribution Statement

#### **Disclaimer**

- This Document is being provided exclusively to investors that qualify pursuant to Section 708 of the Corporations Act. It is not intended as an offer, invitation, solicitation or recommendation with respect to any potential transaction.
- Sihayo Gold Limited ("Sihayo") make no representation or warranty (express or implied) as to the accuracy, reliability or completeness of the information. Sihayo and its directors, employees, agents, advisers and consultants shall have no liability (including liability to any person by reason of negligence or negligent misstatement) for any statements, opinions, information or matters (express or implied) arising out of, contained or derived from, or for any omissions from this Document.
- The Document contains reference to certain intentions, expectations and plans of Sihayo. Those intentions, expectations and plans may or may not be achieved. They are based on certain assumptions which may not be met or on which views may differ. The performance and operations of Sihayo may be influenced by a number of factors, many of which are outside the control of Sihayo. No representation or warranty, express or implied, is made by Sihayo or any of its directors, employees, agents, advisers and consultants that any intentions, expectations or plans will be achieved either totally or partially or within a prescribed timeframe or that any particular rate of return will be achieved.
- The Information disclosed relates to the proposed business of Sihayo at the date of this Document. Material information may have changed since the date the Document was compiled. No responsibility is accepted to advise any person of any change.
- Neither the provision of this Document nor any information contained in this Document or subsequently communicated to any person in connection with this Document is, or should be taken as, constituting the giving of investment advice to any person.
- By accepting this Document you acknowledge and agree to be bound by each of the foregoing statements.

#### **Exploration and Geological Attribution Statement**

- It is advised that in accordance with the Australian Stock Exchange Limited Listing Rule 5.6, information in this presentation that relates to Exploration Results is based on information compiled by Mr Graham Petersen who is a Member of the Australasian Institute of Mining and Metallurgy.
- Mr Petersen, is the Chief Geologist of PT Sorikmas Mining, the 75% owned subsidiary of Sihayo Gold Limited. Mr. Petersen has sufficient experience which is relevant to the style of mineralisation and type of deposit which is under consideration and to the activity which Sihayo is undertaking to qualify as a "Competent Person" as defined in the 2004 Edition of the "Australasian Code for Reporting of Exploration Results, Mineral Resources and Ore Reserves". Mr Petersen consents to the inclusion in this report of the matters based on information in the form and context in which it appears.
- All statements in this report, other than statements of historical facts that address future timings, activities, events and developments that the Company expects, are forward looking statements. Although Sihayo Gold Limited, its subsidiaries, officers and consultants believe the expectations expressed in such forward looking statements are based on reasonable expectations, investors are cautioned that such statements are not guarantees of future performance and actual results or developments may differ materially from those in the forward looking statements. Factors that could cause actual results to differ materially from forward looking statements include, amongst other things commodity prices, continued availability of capital and financing, timing and receipt of environmental and other regulatory approvals, and general economic, market or business conditions.

### **Sihayo Gold Investment Case**

- 1 Moz JORC Resource at Sihayo Pungkut Gold Project core foundation asset
- Near term value creation via expected JORC Resource Growth
- Completion of the **Definitive Feasibility Study** ("**DFS**") Dec 2010 and establishing clear pathway towards production
- Accelerated regional exploration of the Contract of Work ("COW") across 20 identified prospects including "game changer" potential
- Attractive valuation versus peer group

### 1. Corporate Details

#### **Capital Structure**

ASX Code SIH
Shares on issue 595.6M
Options listed 13.3M
Options unlisted 43.5M
Cash 8.0M
Market Capitalization \$104.2M

#### **Board and Management**

Peter R. Bilbe

John Blake

Non exec Director

Gavin Caudle

Non exec Director

Misha Collins

Non exec Director

Non exec Director

Chief Executive Officer

Greg Entwistle

Chief Operating Officer

Graham Petersen

Chief Geologist (PTSM)

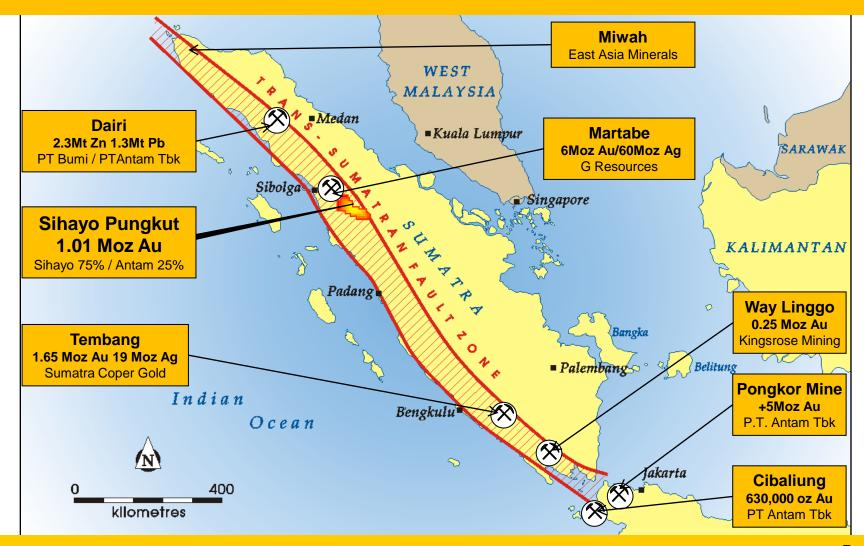
### **Major Shareholders**

Summit Investments (Caudle)	16.6%
Mr Chee Siew Yaw	13.2%
IndoAust Mining (Willis)	9.1%
Lion Selection & Asia Lion	4.3%
Top 20 Shareholders	70%



### **Excellent Industry and Indonesian country experience**

# 2. Sihayo Pungkut Project — 1 Moz JORC 7th generation Contract of Work "COW"



### 1 Moz JORC Indicated and Inferred

### Report issued by Runge Limited, July 2010

Resource	Tonnage Mt	Grade Au g/t	Contained Gold ounces	JORC Classification	Cut-off grade Au g/t
011111	0.5	0.0	202.000		4.0
SIHAYO	8.5	3.0	828.000	Indicated	1.2
SIHAYO	1.1	2.3	82.000	Inferred	1.2
	9.6	3.0	910.000	Indicated & Inferred	1.2
SAMBUNG	1.1	2.6	100.000	Inferred	1.5
Total	10.7	2.9	1.010.000	Indicated & Inferred	
_					

Note 1: Rounding errors may occur

Note 2: SIHAYO resource JORC estimate completed by Runge Limited. Competent person, Rob Williams

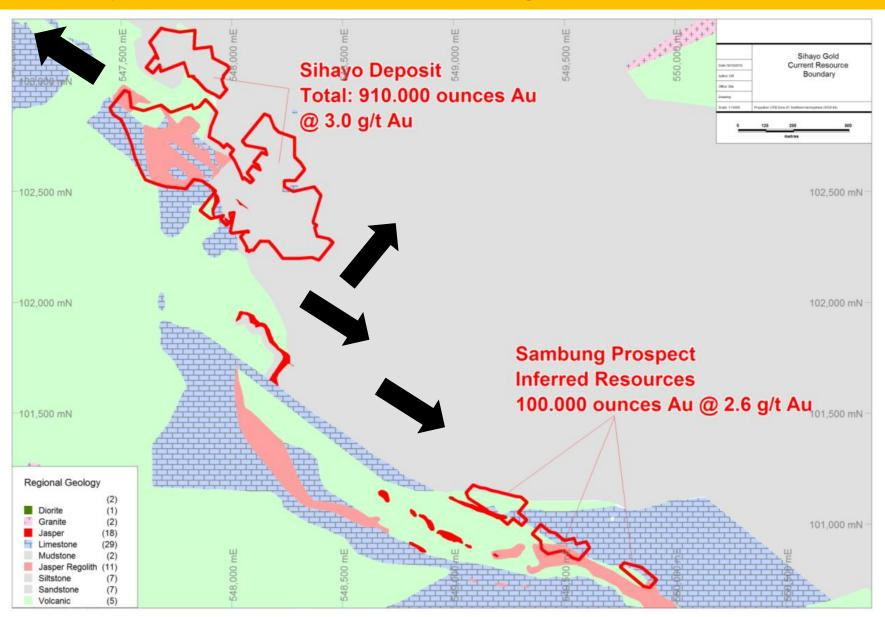
Note 3: SAMBUNG resource JORC estimate completed by Mining Assets Pty Ltd. Competent person, Clay Gordon

#### Expected JORC updates Nov/Dec 2010 and Feb/March 2011

Sihayo - Sambung Resource: 45,882m total drilling

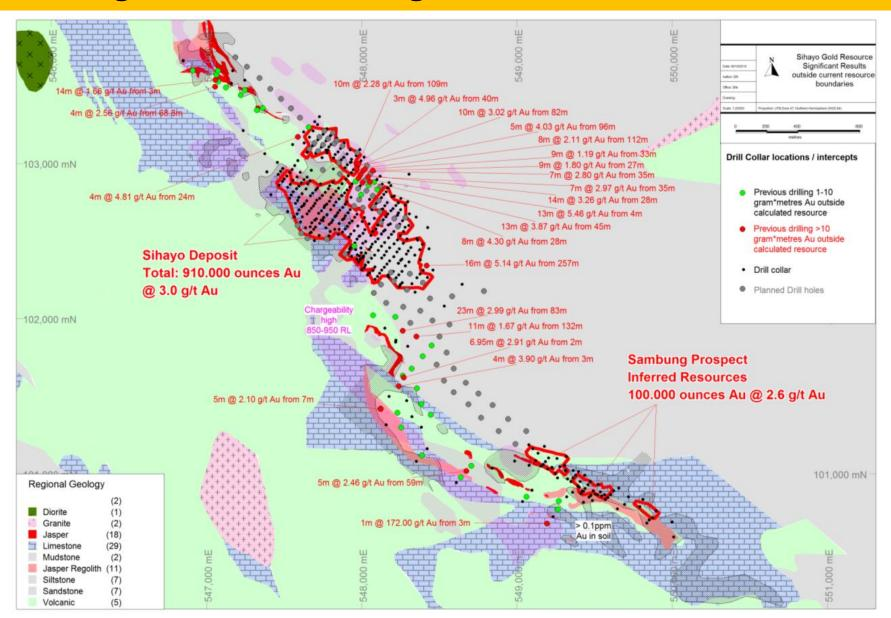
### 1 Moz JORC Indicated and Inferred

Main Sihayo resource: 910koz @ 3.0 g/t Au



### 1 Moz JORC Indicated and Inferred

### Increasing the resource along strike - NW and SE



## Sihayo Pungkut Project

#### Scoping Study (SRK) Dec 2008

### Sihayo and Sambung Resources

- Cash Cost base of US\$440 per oz
- CAPEX of the order of US\$75m
- 10 year mine life with annual through put of 1 Mtpa
- Two open cut pits with low stripping ratio of 3.8 to 1
- Simple CIL metallurgy with estimated recoveries approx 80%
- Estimated production of 60-70,000 oz per annum

# Sihayo Pungkut Project Definitive Feasibility Study sets timeline

### Aim to deliver DFS outcomes by end 2010

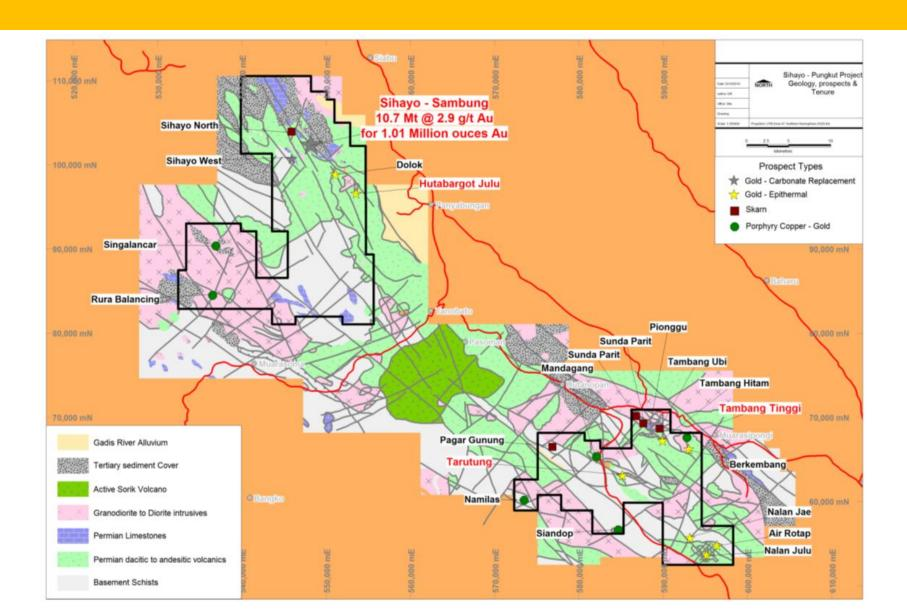
Project Time Line	Dec Q 2010	March Q 2011	June Q 2011	March Q 2012	June Q 2012
Definitive Feasibility Study					
Indonesian Enviro & Social Studies					
Govt Indonesia Feasibility Study					
Indonesian Forestry Permits					
Project Financing Debt & Equity					
Construction Starts					
Commissiong Starts					

### 3. Exploration upside across COW

## 20 plus identified prospects have the potential to host substantial mineralisation

- Carbonate replacement "Jasper" gold similar to known Sihayo indicated resource
- Epithermal vein gold recommended for potential high grades and complimentary feed for known resources
- Porphyry copper / gold potential for massive stand alone operations
- Skarn copper / gold have exhibited high grades over large intervals and close to existing infrastructure
- Other base metals lead, zinc, copper, silver prospect discovered in 1980's

### Exploration prospects – COW area 66,200ha



## **Exploration upside across COW**Selected historic results

Prospect	Prospect Type	Sample Type	Sample Result
Hutabargot Julu	Low sulphidation epithermal quartz veins	Drilling	5m @ 37.7 g/t Au, 198 g/t Ag
Tambang Tinggi Area	Altered fine grained granite with quartz veining  Low sulphidation epithermal quartz veins	Drilling Trenching Drilling	112.6 m @ 1.52 g/t Au from surface, including 25m @ 4.58 g/t Au from 31m 18m @ 7.45 g/t Au 1m @ 10.1 g/t
	Skarn Au – Cu	Production  Drilling	102kt @ 6.2 g/t Au, 2.8 g/t Ag and 0.24% Cu 4m @ 3.42 g/t Au
Tarutung	Bonanza grade epithermal vein mineralisation	Trenching Quartz vein float, outcrop	5m @ 57.7 g/t Au, 312 g/t Ag up to 167 g/t Au, 384 g/t Ag, up to 452 g/t Au, 2,460 g/t Ag
Mandagang	Porphryr Cu – Au - Mo	Trenching	Maxima 0.9 g/t Au, 0.08% Cu, 500ppm Mo
Namilas	Porphyry Cu – Au - Mo	Trenching	Maxima 0.3 g/t Au, 0.16% Cu, 223ppm Mo
Pagar Gunong	Cu – Pb – Zn - Ag	Non JORC	0.8mt @ 0.45% Cu, 1.2% Pb, 4.6% Zn, 68 g/t Ag

## **Exploration upside across COW**Selected historic results

Prospect	Prospect Type	Sample Type	Sample Result
Dolok	Jasperoid style, epithermal vein	Trenching	3m @ 1.77 g/t Au
Sihayo 4	Jasperoid style mineralisation	Outcrop and float	Maxima 16.5 g/t Au
Sihayo 5	Epithermal veins and highly altered and silicified rocks	Outcrop and float	Maxima 35.8 g/t Au, 25 g/t Ag
Air Rotap	Epithermal vein potential	Float	634 g/t Au, 2653 g/t Ag
Nalanjulu	Epithermal vein potential	Float	29.6 g/t Au, 369 g/t Ag
Singalancar	Porphyry style potential	Rock chip	5.12 g/t Au, 319 g/t Ag, 13.7% Zn, 0.62% Cu
Rura Balancing	Porphyry style potential	Outcrop / stream float	Max 0.57% Cu, 2,280 ppm Mo and 0.19 ppm Au

### Prospects could deliver "game changer" exploration success

## 5. COW - project value comparisons

		G-Resources (1051 HK)	Sihayo Gold (SIH AU)	Archipelago (AR LN)	Kingsrose (KRM AU)
Market Capitalisation	USD m	900	90	320	255
JORC Resource	Moz Au eq	7.0	1.0	1.7	0.23
Cut Off Grade	g/t	0.5	1.2	1.0	2.5
JORC Resource Grade	g/t Au eq	1.6	2.9	3.9	10.6
Estimate Capital Cost	USD m	380	75	130	30
Annual Production	Au eq oz	240,000	70,000	160,000	45,000
Cash Costs Production	USD / oz	285	440	360	170
Estimate Mine Life	Years	8	8	8	4
Forecast Production	Year	2011	2012	2011	2010
Contract of Work	Generation	6 <sup>th</sup>	<b>7</b> <sup>th</sup>	6 <sup>th</sup>	4 <sup>th</sup>
Project Ownership		95%	75%	85%	85%

### 6. Conclusion

- Strong board and management team
- 1 Moz JORC Indicated resource and growing
- COW contains significant exploration upside
- DFS end of 2010 and clear path to production
- Significantly undervalued versus peers



#### For more information contact;

Paul Willis - Chief Executive Officer

Paul.willis@sihayogold.com

Phone +62 813 8939 8939

**Greg Entwistle – Chief Operating Officer** 

Greg.entwistle@sihayogold.com

Phone +61 407 770 450